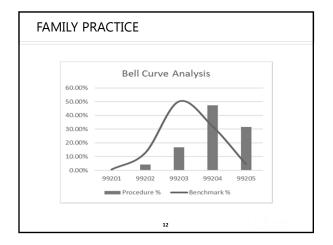




-0.6
-8.7
-33.1
14.8
27.6

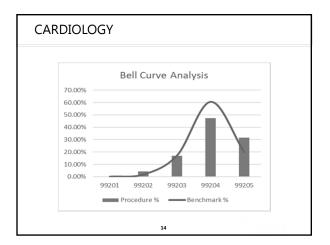






99202 50 4.22% 1.85% 2.1   99203 200 16.88% 17.36% -0.   99204 560 47.26% 60.77% -13	CARDIO	PROCEDURE	ACTUAL UTILIZATION	%	BENCHMARK %	POINT SHIFT
99203 200 16.88% 17.36% -0.   99204 560 47.26% 60.77% -13		99201	0	0%	0.17%	-0.17
99204 560 47.26% 60.77% -13		99202	50	4.22%	1.85%	2.15
		99203	200	16.88%	17.36%	-0.36
		99204	560	47.26%	60.77%	-13.77
99205 375 31.65% 19.86% 12.		99205	375	31.65%	19.86%	12.14
TOTAL 1185	TOTAL		1185			








FP	СРТ	ACTUAL UTILIZATION	%	BENCHMARK %	FEE	BILLED \$	POTENITAL
	99201	0	0%	0.61%	\$42.11	\$0	\$304.39
	99202	50	4.22%	12.67%	\$71.29	\$3,564.50	\$10,703.44
	99203	200	16.88%	50.10%	\$102.13	\$20,426.00	\$60,633.05
	99204	560	47.26%	32.18%	\$156.65	\$87,724.00	\$59,735.81
	99205	375	31.65%	4.43%	\$197.15	\$73,931.25	\$10,349.49
OTAL		1185				\$185,645.75	\$141,726.18



CARDIO	СРТ	ACTUAL UTILIZATION	%	BENCHMARK %	FEE	BILLED \$	POTENITAL \$
	99201	0	0%	0.17%	\$42.11	\$0	\$84.83
	99202	50	4%	1.85%	\$71.29	\$3,564.50	\$1,562.86
	99203	200	17%	17.36%	\$102.13	\$20,426.00	\$21,009.78
	99204	560	47%	60.77%	\$156.65	\$87,724.00	\$112,807.50
	99205	375	32%	19.86%	\$197.15	\$73,931.25	\$46,397.48
TOTAL		1185				\$185,645.75	\$181,862.45





Provider Info	rovider Information MGMA Percen			tiles
Criteria	Actual	70th	80th	90th
lotal Days Worked	265	255	255	260
lotal Encounters	6,954	5,508	6,009	6,342
Avg. Encounters/Day	32	19	21	25
Total Work	9,763	5,672	6,279	7,390



